Victaulic® FireLock™ Series FL-SR/DRY/VSW Dry, Standard Response Vertical Sidewall, K5.6 (8.0), K8.0 (11.5)







1.0 PRODUCT DESCRIPTION

STANDARD RESPONSE VERTICAL SIDEWALL DRY SPRINKLERS			
SIN	V5687	V8187	
ORIENTATION	VSW VSW		
K-FACTOR ¹	5.6 lmp./8.1 S.l.	8.0 lmp./11.5 S.I.	
CONNECTION	1" NPT/25mm BSPT/1" IGS	1" NPT/25mm BSPT/1" IGS	
MAX. WORKING PRESSURE	175 psi (1200 kPa) 175 psi (1200 kPa)		
ESCUTCHEON	Plain/Flush/Sleeve and Skirt/Extended		
GLOBE EQUIVALENT	GL5687	GL8187	

AVAILABLE WRENCHES			
SPRINKLER	V36 Recessed	V36 Open End	³∕₁₅ Hex-Bit (V9)
VSW			

Factory Hydrostatic Test: 100% @ 500 psi/3447 kPa/34 bar

Min. Operating Pressure: UL: 7 psi/48 kPa/.5 bar **Temperature Rating:** See tables in section 2.0

2.0 CERTIFICATION/LISTINGS



APPROVALS/LISTINGS				
SIN	V5687	V5687	V8187	V8187
Nominal K Factor Imperial	5.6	5.6	8.0	8.0
Nominal K Factor S.I. ²	8.1	8.1	11.5	11.5
Orientation	Upright	Pendent	Upright	Pendent
Escutcheon	Plain/Flush	Plain/Flush/Slv & Skt/Ext.	Plain/Flush	Plain/Flush/Slv & Skt/Ext.
Hazard	LH LH/OH			
	Approved Temperature Ratings F°/C°			
cULus	135°F/57°C 155°F/68°C 175°F/79°C 200°F/93°C 286°F/141°C	135°F/57°C 155°F/68°C 175°F/79°C 200°F/93°C 286°F/141°C	135°F/57°C 155°F/68°C 175°F/79°C 200°F/93°C 286°F/141°C	135°F/57°C 155°F/68°C 175°F/79°C 200°F/93°C 286°F/141°C

² For K-Factor when pressure is measured in Bar, multiply S.I. units by 10.

NOTE

- Listings and approval as of printing.
- Certifications/Listings and approvals as of printing for lengths up to 48".

ALWAYS REFER TO ANY NOTIFICATIONS AT THE END OF THIS DOCUMENT REGARDING PRODUCT INSTALLATION, MAINTENANCE OR SUPPORT.



¹ For K-Factor when pressure is measured in bar, multiply S.I. units by 10.0.

3.0 SPECIFICATIONS - MATERIAL

Deflector: Brass or Stainless Steel **Bulb Nominal Diameter:** 5.0mm **Split Spacer:** Stainless Steel

Load Screw: Brass
Pip Cap: Stainless Steel

Spring Seal Assembly: PTFE coated Beryllium nickel

alloy and stainless steel

Frame: Brass
Inlet Fitting: Brass

Outer Tube: Galvanized steel pipe

Inner Tube: Stainless Steel
Orifice Insert: Stainless Steel
Escutcheon/Plate: Stainless steel

Torsion Spring: SST wire

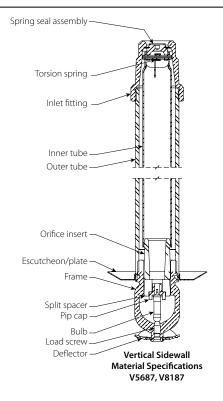
Installation Wrench: Ductile iron

Sprinkler Frame Finishes:

- Plain brass
- Chrome plated
- White polyester painted³
- Bright White polyester painted³
- Flat black polyester painted³
- Custom polyester painted³
- VC-250³
- ³ UL Listed for corrosion resistance.

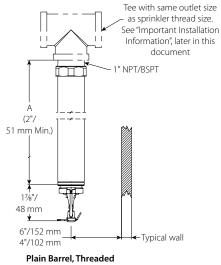
NOTE

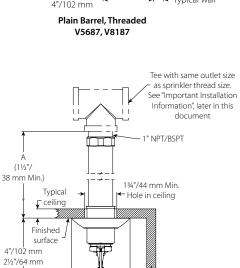
- Weather resistant escutcheon available upon request.
- For cabinets and other accessories refer to separate sheet.





4.0 DIMENSIONS





33/16"/_

82 mm

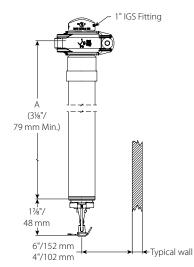
Sleeve and Skirt, Threaded

V5687, V8187

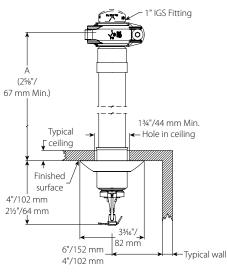
Typical wall

6"/152 mm

4"/102 mm



Plain Barrel, Grooved V5687, V8187



Sleeve and Skirt, Grooved V5687, V8187

Standard offering includes made-on escutcheon with "A" dimension shown above. Use the "Adjustments for Optional Interchangeable Escutcheons" table when making optional field adjustments to the standard ordered escutcheon.

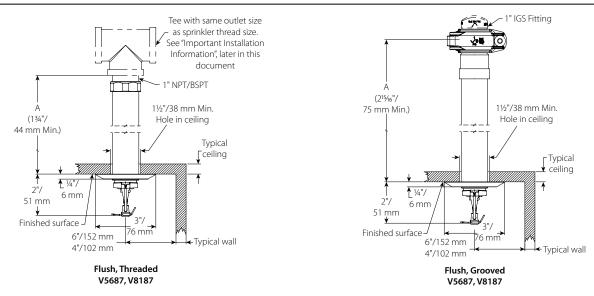
ADJUSTMENTS FOR OPTIONAL INTERCHANGEABLE ESCUTCHEONS	
ESCUTCHEON	"A" DIMENSION ADJUSTMENT
Plain Barrel	A = A
Flush	A = -1/4"/6mm
Recessed	$A = +\frac{1}{4}$ "/6mm
Slv/Skrt	A = -1 %"/35mm

Extended escutcheons are not available as interchangeable.



<u>victaulic.com</u>

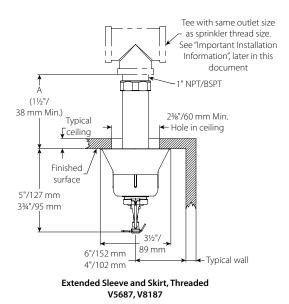
4.0 DIMENSIONS (CONTINUED)

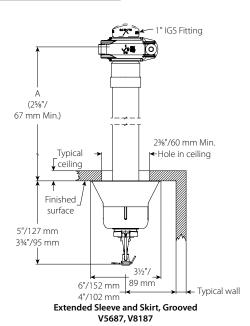


Standard offering includes made-on escutcheon with "A" dimension shown above. Use the "Adjustments for Optional Interchangeable Escutcheons" table when making optional field adjustments to the standard ordered escutcheon.

ADJUSTMENTS FOR OPTIONAL INTERCHANGEABLE ESCUTCHEONS		
ESCUTCHEON "A" DIMENSION ADJUSTMENT		
Plain Barrel	A = A	
Flush	A = -1/4"/6mm	
Recessed	$A = +\frac{1}{4}$ "/6mm	
Slv/Skrt	A = -1 %"/35mm	

4

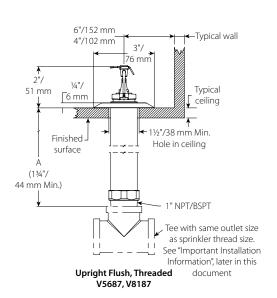


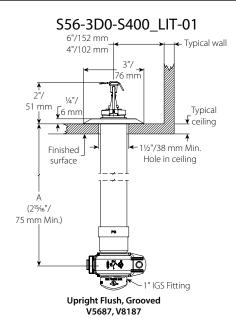


Extended escutcheons are not available as interchangeable.

ictaulic

4.0 DIMENSIONS (CONTINUED)





Standard offering includes made-on escutcheon with "A" dimension shown above. Use the "Adjustments for Optional Interchangeable Escutcheons" table when making optional field adjustments to the standard ordered escutcheon.

ADJUSTMENTS FOR OPTIONAL INTERCHANGEABLE ESCUTCHEONS		
ESCUTCHEON "A" DIMENSION ADJUSTMENT		
Plain Barrel	A = A	
Flush	A = -1/4"/6mm	
Recessed	$A = +\frac{1}{4}$ "/6mm	
Slv/Skrt	A = -1 %"/35mm	

Extended escutcheons are not available as interchangeable.



<u>victaulic.com</u> 5

5.0 PERFORMANCE

Sprinkler is to be installed and designed as per NFPA, or any local standards.

6.0 NOTIFICATIONS



WARNING

- Read and understand all instructions before attempting to install any Victaulic products.
- Always verify that the piping system has been completely depressurized and drained immediately prior to installation, removal, adjustment, or maintenance of any Victaulic products.
- · Wear safety glasses, hardhat, and foot protection.

Failure to follow these instructions could result in death or serious personal injury and property damage.

- These products shall be used only in fire protection systems that are designed and installed in accordance with current, applicable
 National Fire Protection Association (NFPA 13, 13D, 13R, etc.) standards, or equivalent standards, and in accordance with applicable
 building and fire codes. These standards and codes contain important information regarding protection of systems from freezing
 temperatures, corrosion, mechanical damage, etc.
- . The installer shall understand the use of this product and why it was specified for the particular application.
- The installer shall understand common industry safety standards and potential consequences of improper product installation.
- It is the system designer's responsibility to verify suitability of materials for use with the intended fluid media within the piping system
 and external environment.
- The material specifier shall evaluate the effect of chemical composition, pH level, operating temperature, chloride level, oxygen level, and flow rate on materials to confirm system life will be acceptable for the intended service.

Failure to follow installation requirements and local and national codes and standards could compromise system integrity or cause system failure, resulting in death or serious personal injury and property damage.

7.0 REFERENCE MATERIALS

Ratings: All glass bulbs are rated for temperatures from -67°F/-55°C.

I-40: Victaulic FireLock™ Automatic Sprinklers Installation and Maintenance Instructions
I-V9: Style V9 Victaulic FireLock™ IGS™ Installation-Ready™ Sprinkler Coupling Installation Instructions

User Responsibility for Product Selection and Suitability

Each user bears final responsibility for making a determination as to the suitability of Victaulic products for a particular end-use application, in accordance with industry standards and project specifications, and the applicable building codes and related regulations as well as Victaulic performance, maintenance, safety, and warning instructions. Nothing in this or any other document, nor any verbal recommendation, advice, or opinion from any Victaulic employee, shall be deemed to alter, vary, supersede, or waive any provision of Victaulic Company's standard conditions of sale, installation guide, or this disclaimer.

Intellectual Property Rights

No statement contained herein concerning a possible or suggested use of any material, product, service, or design is intended, or should be constructed, to grant any license under any patent or other intellectual property right of Victaulic or any of its subsidiaries or affiliates covering such use or design, or as a recommendation for the use of such material, product, service, or design in the infringement of any patent or other intellectual property right. The terms "Patented" or "Patent Pending" refer to design or utility patents or patent applications for articles and/or methods of use in the United States and/or other countries.

Note

This product shall be manufactured by Victaulic or to Victaulic specifications. All products to be installed in accordance with current Victaulic installation/assembly instructions. Victaulic reserves the right to change product specifications, designs and standard equipment without notice and without incurring obligations.

Installation

Reference should always be made to the Victaulic installation handbook or installation instructions of the product you are installing. Handbooks are included with each shipment of Victaulic products, providing complete installation and assembly data, and are available in PDF format on our website at www.victaulic.com.

Warranty

Refer to the Warranty section of the current Price List or contact Victaulic for details.

Trademarks

Victaulic and all other Victaulic marks are the trademarks or registered trademarks of Victaulic Company, and/or its affiliated entities, in the U.S. and/or other countries.



